

APAC Realty (APAC SP)

Turnaround In Sight; Upgrade To BUY

• U/G to BUY from Neutral with unchanged SGD0.42 TP (10% upside). APAC

Realty's share price has severely underperformed YTD (-26%) amid a

significant slowdown in primary transaction volume, which is a key earnings driver. While 2024 earnings are expected to remain weak, we see a healthy

pick-up in 2025 primary transaction volumes driving an earnings turnaround. Valuation is reasonably cheap at 10x FY25F P/E with a healthy 7% forward dividend yield and net cash position presenting limited downside risks. • Three factors supporting primary volume recovery in 2025. We expect primary transaction volumes in 2025 to recover by c.50% or more (9,000-9,500 units) on the back of: i) An increase in new launch supply (>10,000 units

likely to be launched in 2025) which was pushed back in 2024 due to soft market conditions and delays in planning and approvals, ii) developers pricing projects attractively amid increased competition from new launches and also to avoid incurring punitive Additional Buyer's Stamp Duty (ABSD), which kicks in if developers do not sell all the units within five years from land acquisition, and iii) a fall in interest rates making housing loans more affordable, leading to higher demand. The new home sales segment typically

accounts for 40-60% of APAC's gross profit. Private new home sales have

been tepid in 2024 with August sales (excluding executive condominiums) of 208 units (-64% MoM. -47% YoY) representing a record low, YTD (August)

volumes are down 49% YoY at 2,886 units, and full-year volumes are likely to

Resale and rental markets to remain resilient. The slack in primary

Singapore Company Update

18 September 2024

Property | Real Estate Oper & Svcs

Buy (from Neutral)

Target Price (Return): SGD0.42 (9.9%) Price (Market Cap): SGD0.38 (USD106m) ESG score: 3.1 (out of 4) Avg Daily Turnover (SGD/USD) 0.03m/0.03m

Analyst

Vijay Natarajan +65 6320 0825

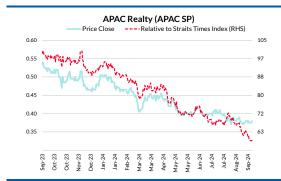


vijay.natarajan@rhbgroup.com



Share Performance (%)

	YTD	1m	3m	6m	12m
Absolute	(24.8)	(1.3)	(8.4)	(14.6)	(30.3)
Relative	(35.7)	(8.5)	(17.4)	(27.9)	(39.8)
52-wk Price lo	0.37	7 -0.54			



Source: Bloomberg

transaction volumes have been to some extent offset by private resale volumes which rose 18% YoY in 1H24. Housing and Development Board (HDB) resale volumes (1H24) also rose 7% YoY. It is worth noting that margins from this segment are low at 6-10%, typically half that of the primary market segment. We expect resale and rental market transactions to remain

resilient in 2H24 and 2025. Its overall market share in primary and secondary

Overseas market contributions to see turnaround by 2025. The overseas segment has been loss-making so far due to start-up costs and weak market conditions particularly in ERA Vietnam. However, transaction activity and its

scale is expected to pick up, and APAC expects overseas markets to start contributing positively to its bottom line from FY25 onwards.

market transactions have remained relatively stable at c.40%

fall short of our expectations of 6,000-6,500 units.

• We tweaked our FY24-25F net profit by -2% and +3%. 1H24 net profit fell 19% YoY and we expect 2H24 earnings to be at a similar level. FY25 net profit is expected to rebound by c.50%, driven by higher-margin new home sales. Our TP includes a 0% ESG premium/discount.

Forecasts and Valuation	Dec-22	Dec-23	Dec-24F	Dec-25F	Dec-26F
Total turnover (SGDm)	705	557	566	609	625
Recurring net profit (SGDm)	26	12	9	13	15
Recurring net profit growth (%)	(25.2)	(55.2)	(26.9)	48.0	14.1
Recurring EPS (SGD)	0.07	0.03	0.02	0.04	0.04
DPS (SGD)	0.06	0.03	0.02	0.03	0.03
Recurring P/E (x)	5.13	11.46	15.69	10.60	9.28
P/B (x)	0.84	0.85	0.84	0.82	0.80
Dividend Yield (%)	16.4	6.6	4.8	7.1	7.5
Return on average equity (%)	16.4	7.4	5.4	7.8	8.7
Net debt to equity (%)	net cash				

Source: Company data, RHB

Overall ESG Score: 3.1 (out of 4)

APAC Realty has put in place energy-saving initiatives by harvesting solar power at its HQ. It has also invested in solar panels to reduce carbon emissions from purchased electricity, and prevented Scope 2 purchased electricity emissions by 54,670 Kg CO2.

S: EXCELLENT

Females make up 57% of its total workforce and the firm was recognised as one of Singapore's best employers last year. Good dental and insurance coverage policy for employees. ERA is a long-time Platinum Award contributor to the Community Chest since 1999 and has set up a Care for Children to assist children from financially disadvantaged families.

G: GOOD

Zero cases of corruption and no incidents of non-compliance with rules or regulations last year. Good level of transparency in financial announcements and earnings releases. Good corporate governance framework and board composition.

Note:

Small cap stocks are defined as companies with a market capitalisation of less than USD0.5bn.



Financial Exhibits

Asia
Singapore
Property
APAC Realty
APAC SP
Buy

Valuation basis

DCF methodology

Key drivers

- i. Resurgence in Singapore real estate transaction volumes;
- ii. Growth in market share and agents;
- iii. Growth from other market segments and overseas business.

Key risks

- Regulatory and policy risks;
 Disruption from technology advances;
- iii. Loss of market share and margin reductions from rising competition.

Company Profile

APAC Realty is one of the largest real estate agencies in Singapore and has regional master franchise rights to 17 countries in the Asia-Pacific region

Financial summary (SGD)	Dec-22	Dec-23	Dec-24F	Dec-25F	Dec-26F
Recurring EPS	0.07	0.03	0.02	0.04	0.04
EPS	0.07	0.03	0.02	0.04	0.04
DPS	0.06	0.03	0.02	0.03	0.03
BVPS	0.45	0.45	0.45	0.46	0.47
Return on average equity (%)	16.4	7.4	5.4	7.8	8.7
Return on average assets (%)	6.8	3.2	2.5	3.5	3.9

Valuation metrics	Dec-22	Dec-23	Dec-24F	Dec-25F	Dec-26F
Recurring P/E (x)	5.13	11.46	15.69	10.60	9.28
P/B (x)	0.8	0.9	0.8	0.8	0.8
Dividend Yield (%)	16.4	6.6	4.8	7.1	7.5
EV/EBITDA (x)	3.56	6.91	8.46	6.15	5.60

Income statement (SGDm)	Dec-22	Dec-23	Dec-24F	Dec-25F	Dec-26F
Total turnover	705	557	566	609	625
Gross profit	73	55	54	60	63
EBITDA	37	19	16	21	22
Depreciation and amortisation	(3)	(4)	(4)	(4)	(4)
Operating profit	34	16	12	17	18
Net interest	(1)	(2)	(2)	(2)	(1)
Pre-tax profit	33	14	10	16	18
Taxation	(6)	(3)	(2)	(3)	(3)
Reported net profit	26	12	9	13	15
Recurring net profit	26	12	9	13	15

Cash flow (SGDm)	Dec-22	Dec-23	Dec-24F	Dec-25F	Dec-26F
Change in working capital	(1.4)	3.6	(1.0)	(0.5)	(0.2)
Cash flow from operations	35.0	17.2	14.8	19.8	21.3
Capex	(9.0)	(5.5)	(3.0)	(3.0)	(3.0)
Cash flow from investing activities	(8.5)	(5.5)	(3.0)	(3.0)	(3.0)
Dividends paid	(26.6)	(13.7)	(6.5)	(9.6)	(10.2)
Cash flow from financing activities	(31.3)	(17.0)	(10.8)	(13.6)	(13.8)
Cash at beginning of period	53.7	49.3	44.1	45.6	50.6
Net change in cash	(4.8)	(5.3)	1.0	3.1	4.4
Ending balance cash	48.9	44.0	45.1	48.7	55.1

Balance sheet (SGDm)	Dec-22	Dec-23	Dec-24F	Dec-25F	Dec-26F
Total cash and equivalents	49	44	44	49	54
Tangible fixed assets	74	72	73	73	73
Intangible assets	104	111	110	109	108
Total other assets	3	1	1	1	1
Total assets	388	342	346	359	367
Short-term debt	46	3	3	3	3
Total long-term debt	0	40	40	40	40
Total liabilities	228	184	186	195	199
Shareholders' equity	160	158	160	164	168
Minority interests	0	0	0	0	0
Total equity	160	159	160	164	168
Total liabilities & equity	388	342	346	359	367

Key metrics	Dec-22	Dec-23	Dec-24F	Dec-25F	Dec-26F
Revenue growth (%)	(4.7)	(21.0)	1.6	7.5	2.7
Recurring net profit growth (%)	(25.2)	(55.2)	(26.9)	48.0	14.1
Recurrent EPS growth (%)	(25.2)	(55.2)	(26.9)	48.0	14.1
Gross margin (%)	10.4	9.9	9.5	9.9	10.0
Recurring net profit margin (%)	3.7	2.1	1.5	2.1	2.3
Dividend payout ratio (%)	84.4	75.4	75.0	75.0	69.8

Source: Company data, RHB



Property | Real Estate Oper & Svcs

Figure 1: APAC's DCF valuation table

(SGD m)	FY24F	FY25F	FY26F	FY27F	FY28F	Terminal value
EBIT * (1- Tax rate)	10.0	15.1	16.1	16.3	16.8	
Add: Depreciation and amortisation	3.8	3.8	3.8	3.8	3.8	
Less: Working capital changes	(1.0)	(0.5)	(0.2)	(0.1)	(0.2)	
Less: Capex	3.0	3.0	3.0	3.0	3.0	
Total free cash flow	11.8	16.4	17.1	17.2	17.8	154.7
Discount factor (years)	1.0	2.0	3.0	4.0	5.0	5.0
PV of free cash flow	10.6	13.2	12.3	11.1	10.3	89.7
Sum of PV of FCF (SGD m)	57.6					
PV of terminal value (SGD m)	89.7					
Enterprise value (SGD m)	147.3					
Add: Net cash/(Debt)	1.1					
Total equity value (SGD m)	148.4					
No. of shares (m)	355.2					
Intrinsic value per share (SGD)	0.42					
ESG premium/(discount)	0.00					
TP (SGD)	0.42					
<u>Assumptions</u>						
Risk-free rate	2.8%					
Market return	10.0%					
Beta	1.1					
Equity risk premium	8.0%					
WACC	11.5%					
Terminal growth	0%					

Source: RHB

Figure 2: APAC's revenue breakdown (SGD m)

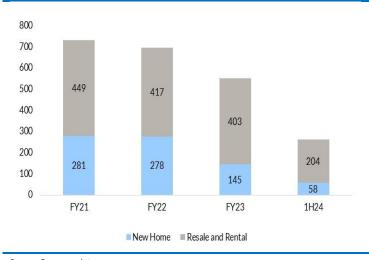
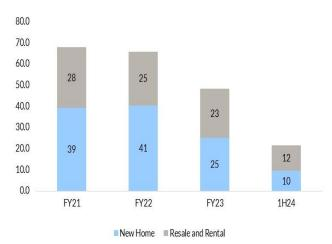


Figure 3: Gross profit breakdown (SGDm)



Source: Company data

Source: Company data

Property | Real Estate Oper & Svcs

Emissions And ESG

Trend analysis	
APAC Realty's scope 2 emissions arising from Si and Thailand saw a 39% YoY decrease in FY23 pattributed to the decrease in rented office space in singapore as the company seek to optimise ope efficiency and embrace remote work. Scope 2 elencompassing predominantly from business trave significantly.	orimarily paces in erational missions

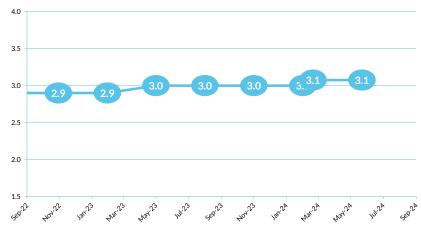
Emissions (tCO2e)	Dec-21	Dec-22	Dec-23
Scope 1	na	na	33
Scope 2	467	417	332
Scope 3	na	305	7
Total emissions	467	721	372
	,	,	

Source: Company data, RHB

Latest ESG-Related Developments

- To reduce Scope 2 emissions and contribute to Singapore's commitment to transitioning to green energy, APAC Realty has invested in solar panels installed on the roofs of its Singapore offices.
- For FY23, it harvested a total of 133,561 kWh of solar power, of which 131,105 kWh was utilised at Singapore operations, with the remaining amount sold back to Singapore's national grid.
- The adoption of solar power enabled APAC Realty to save 54,671 kgCO2e in Scope 2 emissions. Compared to FY2022, APAC Realty increased its solar power harvest by 35%, resulting in a 38% increase in Scope 2 emissions saved.

ESG Rating History



Source: RHB

Recommendation Chart



Sep-19 Mar-20 Sep-20 Mar-21 Sep-21 Mar-22 Sep-22 Mar-23 Sep-23 Mar-24

Source: RHB, Bloomberg

Date	Recommendation	Target Price	Price
2024-07-04	Neutral	0.42	0.40
2024-03-08	Neutral	0.44	0.41
2023-11-13	Neutral	0.46	0.50
2023-08-15	Neutral	0.54	0.57
2023-05-17	Neutral	0.57	0.58
2023-03-05	Neutral	0.60	0.61
2022-10-17	Neutral	0.60	0.57
2022-08-10	Neutral	0.75	0.71
2022-06-22	Buy	0.75	0.60
2022-02-23	Neutral	0.75	0.70
2021-11-15	Neutral	0.90	0.84
2021-08-17	Neutral	0.88	0.93
2021-05-21	Buy	0.70	0.52
2021-02-23	Buy	0.55	0.43
2020-11-22	Buy	0.55	0.43

Source: RHB, Bloomberg



RHB Guide to Investment Ratings

Buy: Share price may exceed 10% over the next 12 months

Trading Buy: Share price may exceed 15% over the next 3 months, however longer-

term outlook remains uncertain

Neutral: Share price may fall within the range of +/- 10% over the next

12 months

 Take Profit:
 Target price has been attained. Look to accumulate at lower levels

 Sell:
 Share price may fall by more than 10% over the next 12 months

Not Rated: Stock is not within regular research coverage

Investment Research Disclaimers

RHB has issued this report for information purposes only. This report is intended for circulation amongst RHB and its affiliates' clients generally or such persons as may be deemed eligible by RHB to receive this report and does not have regard to the specific investment objectives, financial situation and the particular needs of any specific person who may receive this report. This report is not intended, and should not under any circumstances be construed as, an offer or a solicitation of an offer to buy or sell the securities referred to herein or any related financial instruments.

This report may further consist of, whether in whole or in part, summaries, research, compilations, extracts or analysis that has been prepared by RHB's strategic, joint venture and/or business partners. No representation or warranty (express or implied) is given as to the accuracy or completeness of such information and accordingly investors should make their own informed decisions before relying on the same.

This report is not directed to, or intended for distribution to or use by, any person or entity who is a citizen or resident of or located in any locality, state, country or other jurisdiction where such distribution, publication, availability or use would be contrary to the applicable laws or regulations. By accepting this report, the recipient hereof (i) represents and warrants that it is lawfully able to receive this document under the laws and regulations of the jurisdiction in which it is located or other applicable laws and (ii) acknowledges and agrees to be bound by the limitations contained herein. Any failure to comply with these limitations may constitute a violation of applicable laws.

All the information contained herein is based upon publicly available information and has been obtained from sources that RHB believes to be reliable and correct at the time of issue of this report. However, such sources have not been independently verified by RHB and/or its affiliates and this report does not purport to contain all information that a prospective investor may require. The opinions expressed herein are RHB's present opinions only and are subject to change without prior notice. RHB is not under any obligation to update or keep current the information and opinions expressed herein or to provide the recipient with access to any additional information. Consequently, RHB does not guarantee, represent or warrant, expressly or impliedly, as to the adequacy, accuracy, reliability, fairness or completeness of the information and opinion contained in this report. Neither RHB (including its officers, directors, associates, connected parties, and/or employees) nor does any of its agents accept any liability for any direct, indirect or consequential losses, loss of profits and/or damages that may arise from the use or reliance of this research report and/or further communications given in relation to this report. Any such responsibility or liability is hereby expressly disclaimed.

Whilst every effort is made to ensure that statement of facts made in this report are accurate, all estimates, projections, forecasts, expressions of opinion and other subjective judgments contained in this report are based on assumptions considered to be reasonable and must not be construed as a representation that the matters referred to therein will occur. Different assumptions by RHB or any other source may yield substantially different results and recommendations contained on one type of research product may differ from recommendations contained in other types of research. The performance of currencies may affect the value of, or income from, the securities or any other financial instruments referenced in this report. Holders of depositary receipts backed by the securities discussed in this report assume currency risk. Past performance is not a guide to future performance. Income from investments may fluctuate. The price or value of the investments to which this report relates, either directly or indirectly, may fall or rise against the interest of investors.

This report may contain comments, estimates, projections, forecasts and expressions of opinion relating to macroeconomic research published by RHB economists of which should not be considered as investment ratings/advice and/or a recommendation by such economists on any securities discussed in this report.

This report does not purport to be comprehensive or to contain all the information that a prospective investor may need in order to make an investment decision. The recipient of this report is making its own independent assessment and decisions regarding any securities or financial instruments referenced herein. Any investment discussed or recommended in this report may be unsuitable for an investor depending on the investor's specific investment objectives and financial position. The material in this report is general information intended for recipients who understand the risks of investing in financial instruments. This report does not take into account whether an investment or course of action and any associated risks are suitable for the recipient. Any recommendations contained in this report must therefore not be relied upon as investment advice based on the recipient's personal circumstances. Investors should make their own independent evaluation of the information contained herein, consider their own investment objective, financial situation and particular needs and seek their own financial, business, legal, tax and other advice regarding the appropriateness of investing in any securities or the investment strategies discussed or recommended in this report.

This report may contain forward-looking statements which are often but not always identified by the use of words such as "believe", "estimate", "intend" and "expect" and statements that an event or result "may", "will" or "might" occur or be achieved and other similar expressions. Such forward-looking statements are based on assumptions made and information currently available to RHB and are subject to known and unknown risks, uncertainties and other factors which may cause the actual results, performance or achievement to be materially different from any future results, performance or achievement, expressed or implied by such forward-looking statements. Caution should be taken with respect to such statements and recipients of this report should not place undue reliance on any such forward-looking statements. RHB expressly disclaims any obligation to update or revise any forward-looking statements, whether as a result of new information, future events or circumstances after the date of this publication or to reflect the occurrence of unanticipated events.

The use of any website to access this report electronically is done at the recipient's own risk, and it is the recipient's sole responsibility to take precautions to ensure that it is free from viruses or other items of a destructive nature. This report may also provide the addresses of, or contain hyperlinks to, websites. RHB takes no responsibility for the content contained therein. Such addresses or hyperlinks (including addresses or hyperlinks to RHB own website material) are provided solely for the recipient's convenience. The information and the content of the linked site do not in any way form part of this report. Accessing such website or following such link through the report or RHB website shall be at the recipient's

This report may contain information obtained from third parties. Third party content providers do not guarantee the accuracy, completeness, timeliness or availability of any information and are not responsible for any errors or omissions (negligent or otherwise), regardless of the cause, or for the results obtained from the use of such content. Third party content providers give no express or implied warranties, including, but not limited to, any warranties of merchantability or fitness for a particular purpose or use. Third party content providers shall not be liable for any direct, indirect, incidental, exemplary, compensatory, punitive, special or consequential damages, costs, expenses, legal fees, or losses (including lost income or profits and opportunity costs) in connection with any use of their content.

The research analysts responsible for the production of this report hereby certifies that the views expressed herein accurately and exclusively reflect his or her personal views and opinions about any and all of the issuers or securities analysed in this report and were prepared independently and autonomously. The research analysts that authored this report are precluded by RHB in all circumstances from trading in the securities or other financial instruments referenced in the report, or from having an interest in the company(ies) that they cover.

The contents of this report is strictly confidential and may not be copied, reproduced, published, distributed, transmitted or passed, in whole or in part, to any other person without the prior express written consent of RHB and/or its affiliates. This report has been delivered to RHB and its affiliates' clients for information purposes only and upon the express understanding that such parties will use it only for the purposes set forth above. By electing to view or accepting a copy of this report, the recipients have agreed that they will not print, copy, videotape, record, hyperlink, download, or otherwise attempt to reproduce or re-transmit (in any form including hard copy or electronic distribution format) the contents of this report. RHB and/or its affiliates accepts no liability whatsoever for the actions of third parties in this respect.

The contents of this report are subject to copyright. Please refer to Restrictions on Distribution below for information regarding the distributors of this report. Recipients must not reproduce or disseminate any content or findings of this report without the express permission of RHB and the distributors.

The securities mentioned in this publication may not be eligible for sale in some states or countries or certain categories of investors. The recipient of this report should have regard to the laws of the recipient's place of domicile when contemplating transactions in the securities or other financial instruments referred to herein. The securities discussed in this report may not have been registered in such jurisdiction. Without prejudice to the foregoing, the recipient is to note that additional disclaimers, warnings or qualifications may apply based on geographical location of the person or entity receiving this report.

The term "RHB" shall denote, where appropriate, the relevant entity distributing or disseminating the report in the particular jurisdiction referenced below, or, in every other case, RHB Investment Bank Berhad and its affiliates, subsidiaries and related companies

RESTRICTIONS ON DISTRIBUTION

Malaysia

This report is issued and distributed in Malaysia by RHB Investment Bank Berhad ("RHBIB"). The views and opinions in this report are our own as of the date hereof and is subject to change. If the Financial Services and Markets Act of the United Kingdom or the rules of the Financial Conduct Authority apply to a recipient, our obligations owed to such recipient therein are unaffected. RHBIB has no obligation to update its opinion or the information in this report.

Thailand

This report is issued and distributed in the Kingdom of Thailand by RHB Securities (Thailand) PCL, a licensed securities company that is authorised by the Ministry of Finance, regulated by the Securities and Exchange Commission of Thailand and is a member of the



Stock Exchange of Thailand. The Thai Institute of Directors Association has disclosed the Corporate Governance Report of Thai Listed Companies made pursuant to the policy of the Securities and Exchange Commission of Thailand. RHB Securities (Thailand) PCL does not endorse, confirm nor certify the result of the Corporate Governance Report of Thai Listed Companies.

Indonesia

This report is issued and distributed in Indonesia by PT RHB Sekuritas Indonesia. This research does not constitute an offering document and it should not be construed as an offer of securities in Indonesia. Any securities offered or sold, directly or indirectly, in Indonesia or to any Indonesian citizen or corporation (wherever located) or to any Indonesian resident in a manner which constitutes a public offering under Indonesian laws and regulations must comply with the prevailing Indonesian laws and regulations.

Singapore

This report is issued and distributed in Singapore by RHB Bank Berhad (through its Singapore branch) which is an exempt capital markets services entity and an exempt financial adviser regulated by the Monetary Authority of Singapore. RHB Bank Berhad (through its Singapore branch) may distribute reports produced by its respective foreign entities, affiliates or other foreign research houses pursuant to an arrangement under Regulation 32C of the Financial Advisers Regulations. Where the report is distributed in Singapore to a person who is not an Accredited Investor, Expert Investor or an Institutional Investor, RHB Bank Berhad (through its Singapore branch) accepts legal responsibility for the contents of the report to such persons only to the extent required by law. Singapore recipients should contact RHB Bank Berhad (through its Singapore branch) in respect of any matter arising from or in connection with the report.

United States

This report was prepared by RHB is meant for distribution solely and directly to "major" U.S. institutional investors as defined under, and pursuant to, the requirements of Rule 15a-6 under the U.S. Securities and Exchange Act of 1934, as amended (the "Exchange Act") via a registered U.S. broker-dealer as appointed by RHB from time to time. Accordingly, any access to this report via Bursa Marketplace or any other Electronic Services Provider is not intended for any party other than "major" US institutional investors (via a registered U.S broker-dealer), nor shall be deemed as solicitation by RHB in any manner. RHB is not registered as a broker-dealer in the United States and currently has not appointed a U.S. broker-dealer. Additionally, RHB does not offer brokerage services to U.S. persons. Any order for the purchase or sale of all securities discussed herein must be placed with and through a registered U.S. broker-dealer as appointed by RHB from time to time as required by the Exchange Act Rule 15a-6. For avoidance of doubt, RHB reiterates that it has not appointed any U.S. broker-dealer during the issuance of this report. This report is confidential and not intended for distribution to, or use by, persons other than the recipient and its employees, agents and advisors, as applicable. Additionally, where research is distributed via Electronic Service Provider, the analysts whose names appear in this report are not registered or qualified as research analysts in the United States and are not associated persons of any registered U.S. broker-dealer as appointed by RHB from time to time and therefore may not be subject to any applicable restrictions under Financial Industry Regulatory Authority ("FINRA") rules on communications with a subject company, public appearances and personal trading. Investing in any non-U.S. securities or related financial instruments discussed in this research report may present certain risks. The securities of non-U.S. issuers may not be registered with, or be subject to the regulations of, the U.S. Securities and Exchange Commission. Information on non-U.S. securities or related financial instruments may be limited. Foreign companies may not be subject to audit and reporting standards and regulatory requirements comparable to those in the United States. The financial instruments discussed in this report may not be suitable for all investors. Transactions in foreign markets may be subject to regulations that differ from or offer less protection than those in the United States.

DISCLOSURE OF CONFLICTS OF INTEREST

RHB Investment Bank Berhad, its subsidiaries (including its regional offices) and associated companies, ("RHBIB Group") form a diversified financial group, undertaking various investment banking activities which include, amongst others, underwriting, securities trading, market making and corporate finance advisory.

As a result of the same, in the ordinary course of its business, any member of the RHBIB Group, may, from time to time, have business relationships with, hold any positions in the securities and/or capital market products (including but not limited to shares, warrants, and/or derivatives), trade or otherwise effect transactions for its own account or the account of its customers or perform and/or solicit investment, advisory or other services from any of the subject company(ies) covered in this research report.

While the RHBIB Group will ensure that there are sufficient information barriers and internal controls in place where necessary, to prevent/manage any conflicts of interest to ensure the independence of this report, investors should also be aware that such conflict of interest may exist in view of the investment banking activities undertaken by the RHBIB Group as mentioned above and should exercise their own judgement before making any investment decisions.

In Singapore, investment research activities are conducted under RHB Bank Berhad (through its Singapore branch), and the disclaimers above similarly apply.

Malaysia

Save as disclosed in the following link RHB Research Conflict Disclosures - Sep 2024 and to the best of our knowledge, RHBIB hereby declares that:

- RHBIB does not have a financial interest in the securities or other capital market products of the subject company(ies) covered in this report.
- RHBIB is not a market maker in the securities or capital market products of the subject company(ies) covered in this report.
- None of RHBIB's staff or associated person serve as a director or board member* of the subject company(ies) covered in this report
 - *For the avoidance of doubt, the confirmation is only limited to the staff of research department
- 4. RHBIB did not receive compensation for investment banking or corporate finance services from the subject company in the past 12 months.
- RHBIB did not receive compensation or benefit (including gift and special cost arrangement e.g. company/issuer-sponsored and paid trip) in relation to the production of this report.

Thailand

Save as disclosed in the following link RHB Research Conflict Disclosures - Sep 2024 and to the best of our knowledge. RHB Securities (Thailand) PCL hereby declares that:

- RHB Securities (Thailand) PCL does not have a financial interest in the securities or other capital market products of the subject company(ies) covered in this report.
- RHB Securities (Thailand) PCL is not a market maker in the securities or capital market products of the subject company(ies) covered in this report.
- None of RHB Securities (Thailand) PCL's staff or associated person serve as a director or board member* of the subject company(ies) covered in this report
- *For the avoidance of doubt, the confirmation is only limited to the staff of research department
- RHB Securities (Thailand) PCL did not receive compensation for investment banking or corporate finance services from the subject company in the past 12 months.
- RHB Securities (Thailand) PCL did not receive compensation or benefit (including gift and special cost arrangement e.g. company/issuer-sponsored and paid trip) in relation to the production of this report.

Indonesia

Save as disclosed in the following link <u>RHB Research Conflict Disclosures - Sep 2024</u> and to the best of our knowledge, PT RHB Sekuritas Indonesia hereby declares that:

- PT RHB Sekuritas Indonesia and its investment analysts, does not have any interest in the securities of the subject company(ies) covered in this report.
 - For the avoidance of doubt, interest in securities include the following:
 - a) Holding directly or indirectly, individually or jointly own/hold securities or entitled for dividends, interest or proceeds from the sale or exercise of the subject company's securities covered in this report*;
 - b) Being bound by an agreement to purchase securities or has the right to transfer the securities or has the right to pre subscribe the securities*.
 - Being bound or required to buy the remaining securities that are not subscribed/placed out pursuant to an Initial Public Offering*.
 - d) Managing or jointly with other parties managing such parties as referred to in (a), (b) or (c) above.
- PT RHB Sekuritas Indonesia is not a market maker in the securities or capital market products of the subject company(ies) covered in this report.
 None of PT RHB Sekuritas Indonesia's staff** or associated person serve as a
- director or board member* of the subject company(ies) covered in this report.
- PT RHB Sekuritas Indonesia did not receive compensation for investment banking or corporate finance services from the subject company in the past 12 months.
- PT RHB Sekuritas Indonesia** did not receive compensation or benefit (including gift and special cost arrangement e.g. company/issuer-sponsored and paid trip) in relation to the production of this report:

Notes:

 ${}^*\! The \, overall \, disclosure \, is \, limited \, to \, information \, pertaining \, to \, PT \, RHB \, Sekuritas \, Indonesia \, only.$

**The disclosure is limited to Research staff of PT RHB Sekuritas Indonesia only.

Singapore

Save as disclosed in the following link <u>RHB Research Conflict Disclosures - Sep 2024</u> and to the best of our knowledge, the Singapore Research department of RHB Bank Berhad (through its Singapore branch) hereby declares that:

- RHB Bank Berhad, its subsidiaries and/or associated companies do not make a market in any issuer covered by the Singapore research analysts in this report.
- RHB Bank Berhad, its subsidiaries and/or its associated companies and its analysts
 do not have a financial interest (including a shareholding of 1% or more) in the
 issuer covered by the Singapore research analysts in this report.
- RHB Bank Berhad's Singapore research staff or connected persons do not serve on the board or trustee positions of the issuer covered by the Singapore research analysts in this report.
- 4. RHB Bank Berhad, its subsidiaries and/or its associated companies do not have and have not within the last 12 months had any corporate finance advisory relationship with the issuer covered by the Singapore research analysts in this report or any other relationship that may create a potential conflict of interest.
- RHB Bank Berhad's Singapore research analysts, or person associated or connected to it do not have any interest in the acquisition or disposal of, the securities, specified securities based derivatives contracts or units in a collective investment scheme covered by the Singapore research analysts in this report.
- RHB Bank Berhad's Singapore research analysts do not receive any compensation
 or benefit in connection with the production of this research report or
 recommendation on the issuer covered by the Singapore research analysts.



Analyst Certification

The analyst(s) who prepared this report, and their associates hereby, certify that:
(1) they do not have any financial interest in the securities or other capital market products of the subject companies mentioned in this report, except for:

Analyst	Company
=	=

(2) no part of his or her compensation was, is or will be directly or indirectly related to the specific recommendations or views expressed in this report.



KUALA LUMPUR

RHB Investment Bank Bhd

Level 3A, Tower One, RHB Centre Jalan Tun Razak Kuala Lumpur 50400 Malaysia

Tel:+603 2302 8100 Fax:+603 2302 8134

BANGKOK

RHB Securities (Thailand) PCL

10th Floor, Sathorn Square Office Tower 98, North Sathorn Road, Silom Bangrak, Bangkok 10500 Thailand

Tel: +66 2088 9999 Fax:+66 2088 9799

JAKARTA

PT RHB Sekuritas Indonesia

Revenue Tower, 11th Floor, District 8 - SCBD Jl. Jendral Sudirman Kav 52-53 Jakarta 12190 Indonesia

Tel: +6221 509 39 888 Fax: +6221 509 39 777

SINGAPORE

RHB Bank Berhad (Singapore branch)

90 Cecil Street #04-00 RHB Bank Building Singapore 069531 Fax: +65 6509 0470

RHB